WSDC Annual Meeting Census Updates September 22, 2020

Presented by: Heidi Crawford

Data Dissemination Specialist Customer Liaison & Marketing Services Office Data Dissemination & Training Branch U.S. Census Bureau





Agenda

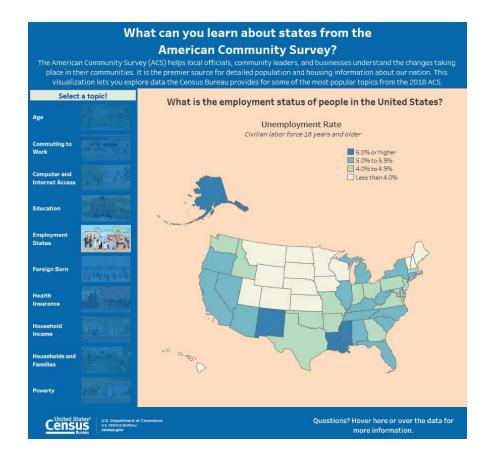
- 2019 ACS 1-year Data Release
- 2019 Income, Poverty, and Health Insurance Release
- COVID Resources
 - COVID Hub
 - Pulse Surveys
 - Other new Demographic and Economic Tools
- 2020 Census Experience Survey
- Statistics in Schools



2019 ACS Data Release September 17, 2020

Thursday, September 17th

- 2019 ACS 1-year public release
 - Data Profiles
 - Detailed Tables
 - Comparison Profiles
 - Selected Population Profiles
 - Subject Tables
 - Summary File
- ACS Data Tools: data.census.gov, My Congressional District, QuickFacts, API
- Visualizations



census.gov/programs-surveys/acs/news/data-releases/2019/release-schedule.html



Future ACS Data Releases

2019 ACS 1-Year Supplemental Estimates (Geographies of 20,000+)

October 15, 2020: Public Release

2015-2019 ACS 5-Year Estimates (All geographic areas)

• December 8, 2020: Embargo Begins

• December 10, 2020: Public Release Begins

Public Use Microdata Sample Files (PUMS)

• October 15, 2020: 2019 1-Year PUMS File

• January 14, 2021: 2015-2019 5-Year PUMS File

2015-2019 Variance Replicate Estimates

• January 14, 2021: Public Release

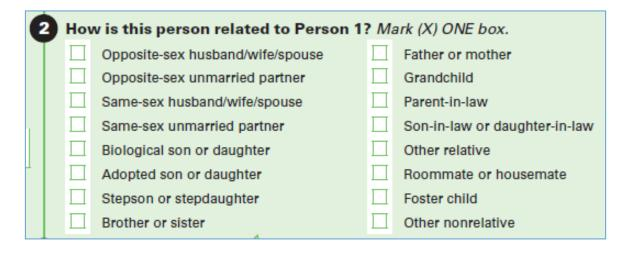


census.gov/programs-surveys/acs/news/data-releases/2019/release-schedule.html

ACS Content Changes Impacting Data Products

Relationship to Householder

- Specific information now collected for the following categories:
 - Opposite-sex spouse
 - Opposite-sex unmarried partner
 - Same-sex spouse
 - Same-sex unmarried partner
- Roomer/boarder category deleted



census.gov/programs-surveys/acs/technical-documentation/table-and-geography-changes/2019/1-year.html



ACS Content Changes Impacting Data Products (Continued)

Means of Transportation - Multiple categories updated

2018 categories:

- Bus or trolley bus
- Streetcar or trolley car (carro publico in Puerto Rico)
- Subway or elevated rail
- Railroad
- Worked at home

2019 categories:

- Bus
- Subway or elevated rail
- Long-distance train or commuter rail
- Light rail, streetcar, or trolley (carro público in Puerto Rico)
- Worked from home



ACS New Tables

Households and Families

- B11008: Cohabiting Couple Households By Presence And Age Of Own Children Under 18 Years
- **B11012**: Households By Type

Foreign-Born Population

• **B05015:** Place Of Birth By Year Of Entry For The Foreign-Born Population

Quality Measures

B98003: Unweighted Total Population Sample

Health Insurance

• **\$2713:** Private Health Insurance Coverage By Type And Selected Characteristics

	Line	
TableID	Number	Description
B11008		COHABITING COUPLE HOUSEHOLDS BY PRESENCE AND AGE OF OWN CHILDREN UNDER 18 YEARS
B11008		Universe: Households
B11008	1	Total:
B11008	2	Cohabiting couple household:
B11008	3	With own children of the householder under 18 years:
B11008	4	Under 6 years only
B11008	5	Under 6 years and 6 to 17 years
B11008	6	6 to 17 years only
B11008	7	With no own children of the householder under 18 years
B11008	8	Not a cohabiting couple household





ACS Deleted Tables

Sample Counts

- B00001: Unweighted Sample Count Of The Population
- B00002: Unweighted Sample Housing Units

Relationship

 B09008 & C09008: Presence Of Unmarried Partner Of Householder By Household Type For Children Under 18 Years In Households

TableID	Line	Description
	Number	
B09008		PRESENCE OF UNMARRIED PARTNER OF HOUSEHOLDER BY HOUSEHOLD TYPE FOR
		CHILDREN UNDER 18 YEARS IN HOUSEHOLDS
B09008		Universe: Population under 18 years in households (excluding householders, spouses, and
		unmarried partners)
B09008	1	Total:
B09008	2	Unmarried partner of householder present:
B09008	3	In family households:
B09008	4	In male householder, no wife present, family
B09008	5	In female householder, no husband present, family
B09008	6	In nonfamily households
B09008	7	No unmarried partner of householder present:
B09008	8	In family households:
B09008	9	In married-couple family
B09008	10	In male householder, no wife present, family
B09008	11	In female householder, no husband present, family
B09008	12	In nonfamily households

census.gov/programs-surveys/acs/technical-documentation/table-and-geography-changes/2019/1-year.html



ACS Geography Update

- New Geographies:
 - American Indian off-reservation trust lands: 3 new geographies in Arizona, California, and Washington
 - County Subdivisions: 1 new geography in Illinois
 - Census Designated Places: 2 new geographies in Florida and Missouri
- Boundary changes due to annexation, disincorporation, and geocoding updates

census.gov/programs-surveys/acs/technical-documentation/table-and-geography-changes.html



Income and Poverty in the United States: 2019

Current Population Reports By Jessica Semega, Melissa Kollar, Emily A. Shrider, and John F. Creamer Issued September 2020

The Supplemental Poverty Measure: 2019

Current Population Reports

P60-272 September 2020

INTRODUCTION

Since the publication of the first official U.S. poverty estimates. researchers and policymakers have continued to discuss the best approach to measure income and poverty in the United States. Beginning in 2011, the U.S. Census Bureau began publishing the Supplemental Poverty Measure (SPM), which extends the official poverty measure by taking account of many of the government programs designed to assist lowincome families and individuals that are not included in the official poverty measure. The SPM is produced with the support of the Bureau of Labor Statistics (BLS) and this is the tenth in the series. United States using the official measure and the SPM based on information collected in 2020 and earlier Current Population Survey Annual Social and Economic Supplements (CPS ASEC). The data collection period for the 2020 CPS ASEC coincided with the COVID-19 pandemic, the

Supplemental Poverty Measure Rates for Total Population and by Age Group: 2018 and 2019 (In percent) All people Under 18 vears vears Note: For information on confidentiality protection, sampling error, nonsampling error, and definitions, see: https://www2.census.gov/programs-surveys/cps/techdocs Source: U.S. Census Bureau, Current Population Survey, 2019 and 2020 Annual Social and Economic Supplements (CPS ASEC).

associated public health response. and the end of the economic expansion. For details on the impact of COVID-19 on CPS ASEC data collection, see the text box "The Impact of the Coronavirus (COVID-19) Pandemic on the CPS

HIGHLIGHTS

. In 2019, the overall SPM rate was 11.7 percent. This was 1.0 percentage point lower than the 2018 SPM rate of 12.8 (Figure 1).1

1 Calculated differences here and throughout this report may differ due to



U.S. Department of Commerce



U.S. Department of Commerce U.S. CENSUS BUREAU census.gov

- Data are based on the Current Population Survey's Annual Social and Economic Supplement (CPS ASEC) from February, March, and April 2020.
- CPS ASEC is the official source. of national poverty estimates.
- Official poverty estimates are calculated in accordance with **OMB Statistical Policy** Directive 14.

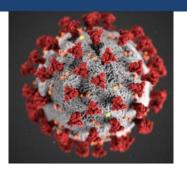
Health Insurance Coverage in the United States: 2019 **Current Population Reports** By Katherine Keisler-Starkey and Lisa N. Bunch U.S. Department of Commerce

- Includes data from the Current Population Survey's Annual Social and Economic Supplement (CPS ASEC) and the American Community Survey (ACS).
- ACS is the recommended source for smaller populations and levels of geography.



COVID - 19 Demographic and Economic Resources

United States Census Bureau



https://covid19.census.gov/





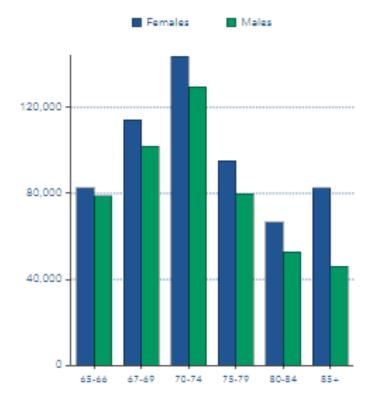
STATE COVID-19 IMPACT PLANNING REPORT



Washington (FIPS 53)



POPULATION 65 AND OLDER



KEY FACTS

7,294,336 Total Population 2,800,423 Total Households

2.55
Average Household Size

37.6

86.9%

Median Age Internet At Home

BUSINESSES



191,045

Total Employer Establishments



478,331

Total Non-Employer Establishments



2,768,660

Total Employees



\$169,766,372

Total Annual Payroll (\$1,000)



\$23,926,194

Total Non-Employer Revenue (\$1,000)

POVERTY



302,663

Households Below Poverty Level



350,611

Households Receiving Food Stamps/SNAP

AT-RISK POPULATION



Households With Disability



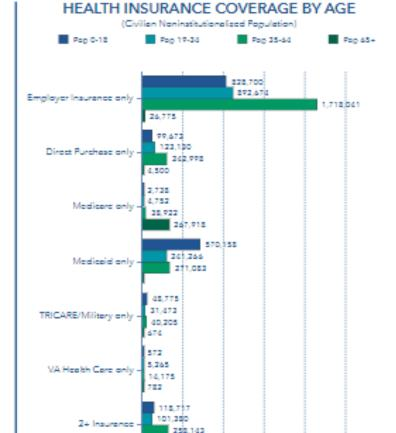
280,252

Households w/Pop 65+ Living Alone



192,165

Households Without Vehicle



44.050

1,600,000

800,000



COVID Resources – Pulse Survey's/Other Tools

Demographic

- Household Pulse Survey (Phase 2 August 19, 2020 October 26, 2020): Measuring Household Experiences during the Coronavirus Pandemic
 - https://www.census.gov/data/experimental-data-products/household-pulse-survey.html
- Community Resilience Estimates: Are experimental estimates produced using information on individuals and households from various surveys and other data

 • https://www.census.gov/data/experimental-data-products/community-resilience-estimates.html

Business

- Small Business Pulse Survey (Phase 2 August 20, 2020 October 15, 2020): Measures the effect of changing business conditions during the Coronavirus pandemic on our nation's small businesses
 - https://www.census.gov/data/experimental-data-products/small-business-pulse-survey.html
- Business Formation Statistics: The BFS provide timely and high frequency information on new business applications and formations in the United States
 - https://www.census.gov/econ/bfs/index.html



2020 Census User Experience Survey

- Survey asking a sample of respondents who used the online 2020 Census questionnaire how satisfied they were with their experience
- A limited number of people from across the country were scientifically selected to represent the entire population
- The Census Bureau is only **using text messages** to notify people about this survey. There will be no email and no postal mail associated with this survey. Text messages will only be sent from one of three phone numbers:
 - (833) 972-2561
 - (833) 969-2724
 - (833) 972-2579
- The 2020 Census User Experience Survey will take place between August and October 2020



Statistics in Schools



Statistics in Schools (SIS) is an ongoing program created using Census Bureau data. SIS provides free pre-K-12 classroom materials to improve students' statistical literacy and prepare them for an increasingly data-driven world.

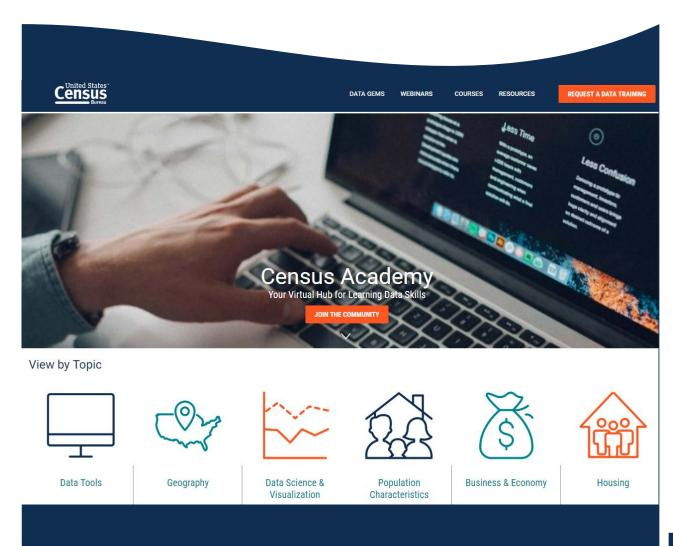
https://www.census.gov/schools

Home and Distance Learner Toolkits and Resources:

https://www.census.gov/content/census/en/programssurveys/sis/activities/distance-learning.html



Data Dissemination and Training: census.gov/academy



✓ Bring our data experts to you.

Request a free data training for your organization.

✓ Subscribe to Census.gov/academy.

Join our educational hub to receive our updates and training products.

✓ Receive our Data Gems.

These short "how-to" videos are an easy and quick way to increase your knowledge of Census data. Get them in your inbox!

✓ Get access to our data courses.

You will learn-at-your-own-pace with these video-tutorials designed for different skill levels.

✓ Interact with our instructors via webinars.

Learn about our data releases and tools while attending these live virtual classes.

Census.askdata@census.gov 1-844-ASK-DATA

Connect with us on Social Media



Resources: Need Assistance?

U.S. Census Bureau Data Dissemination Specialist



Heidi Crawford

(202) 774-4445

heidi.r.crawford@census.gov



1-844-ASK-DATA

(1-844-275-3282)

For general questions:

census.askdata@census.gov

