

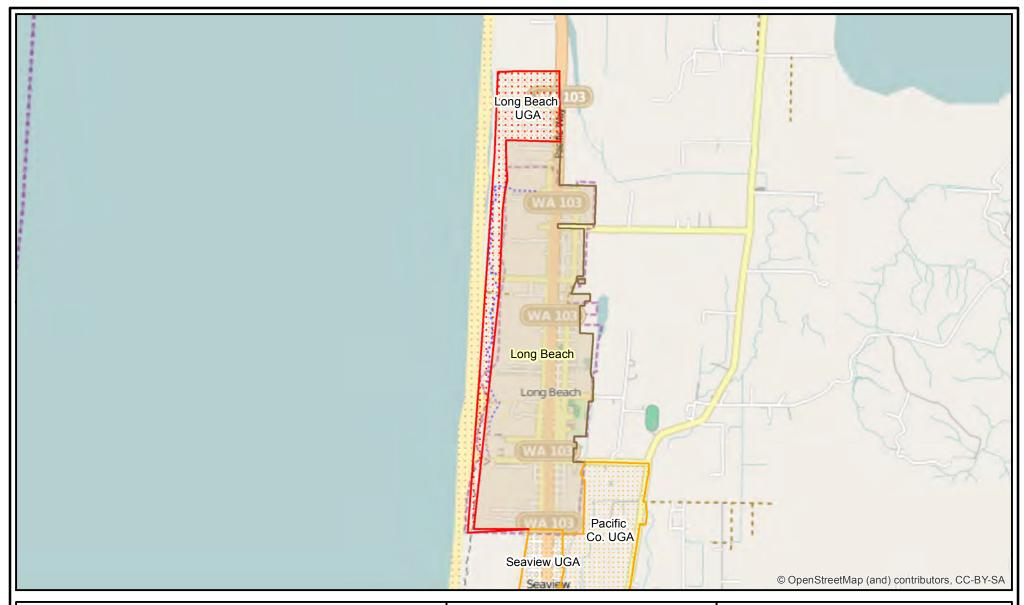
Ilwaco UGA (Unincorporated Portion Only) Selected Urban Growth Area (Unincorporated Portion) Urban Growth Area (Unincorporated Portion) City Limits (DOT 2013-05) O 0.5 1 2 Miles



Washington State Office of Financial Management Forecasting Division

Disclaimer: By using these data, the user agrees that the Office of Financial Management shall not be liable for any activity involving these data with regard to lost profits or savings or any other consequential damages; or the fitness for use of the data for a particular purpose; or the installation of the data, its use, or the results obtained.

Data Source: Urban Growth Boundaries and City Limits: Washington State Department of Transportation, May 2013.



Long Beach UGA (Unincorporated Portion Only) Selected Urban Growth Area (Unincorporated Portion) Urban Growth Area (Unincorporated Portion) City Limits (DOT 2013-05) O 0.45 0.9 1.8 Miles

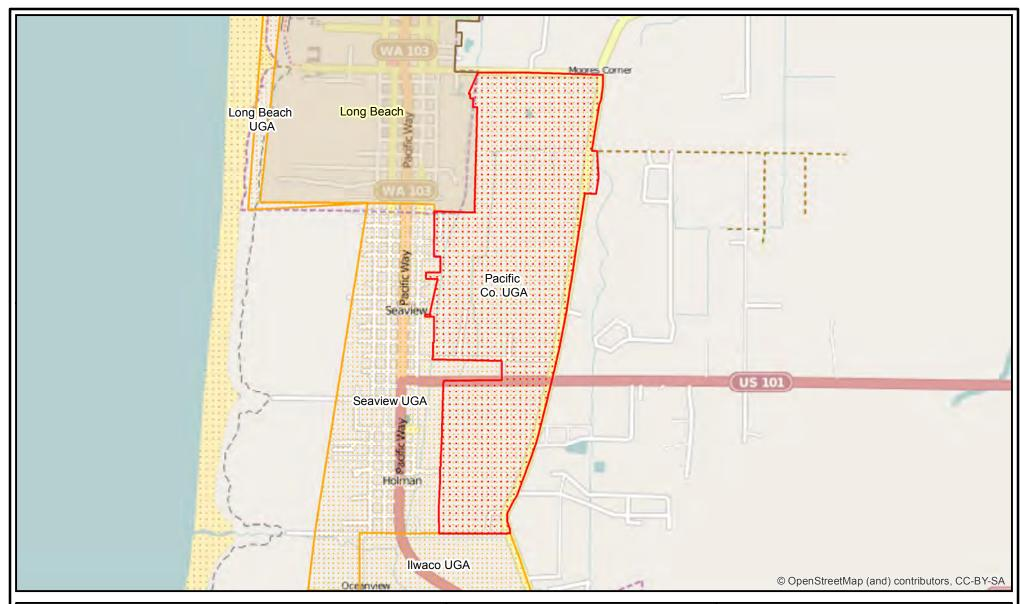





Washington State Office of Financial Management Forecasting Division

Disclaimer: By using these data, the user agrees that the Office of Financial Management shall not be liable for any activity involving these data with regard to lost profits or savings or any other consequential damages; or the fitness for use of the data for a particular purpose; or the installation of the data, its use, or the results obtained.

Data Source: Urban Growth Boundaries and City Limits: Washington State Department of Transportation, May 2013.



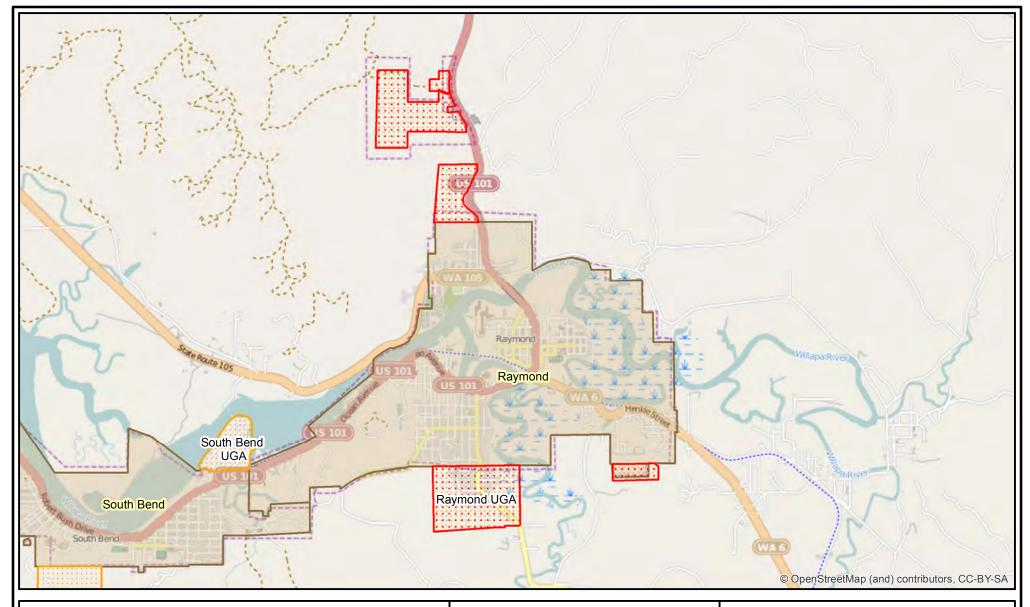







Disclaimer: By using these data, the user agrees that the Office of Financial Management shall not be liable for any activity involving these data with regard to lost profits or savings or any other consequential damages; or the fitness for use of the data for a particular purpose; or the installation of the data, its use, or the results obtained.

Data Source: Urban Growth Boundaries and City Limits: Washington State Department of Transportation, May 2013.



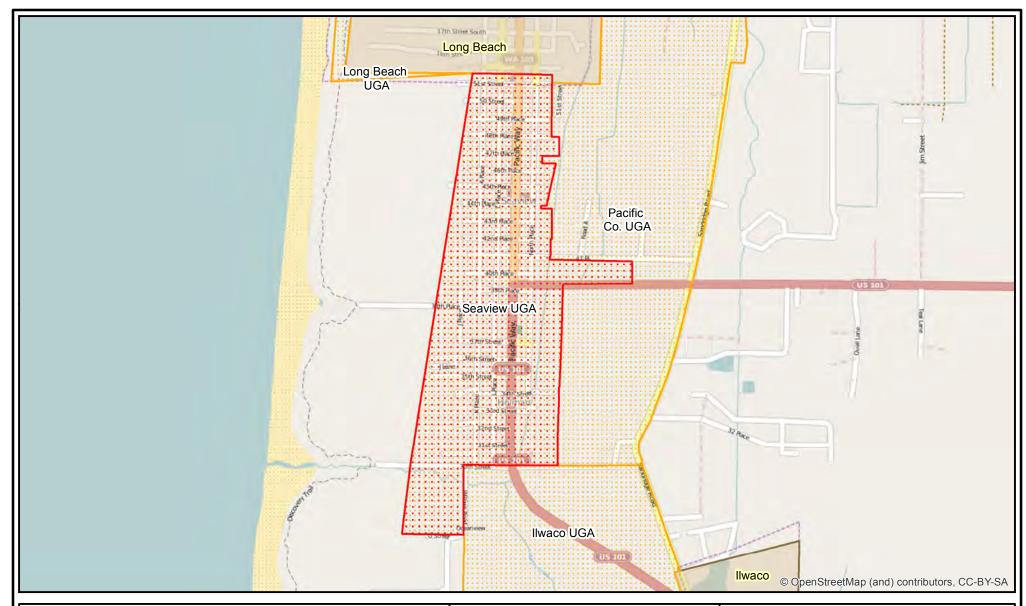







Disclaimer: By using these data, the user agrees that the Office of Financial Management shall not be liable for any activity involving these data with regard to lost profits or savings or any other consequential damages; or the fitness for use of the data for a particular purpose; or the installation of the data, its use, or the results obtained.

Data Source: Urban Growth Boundaries and City Limits: Washington State Department of Transportation, May 2013.

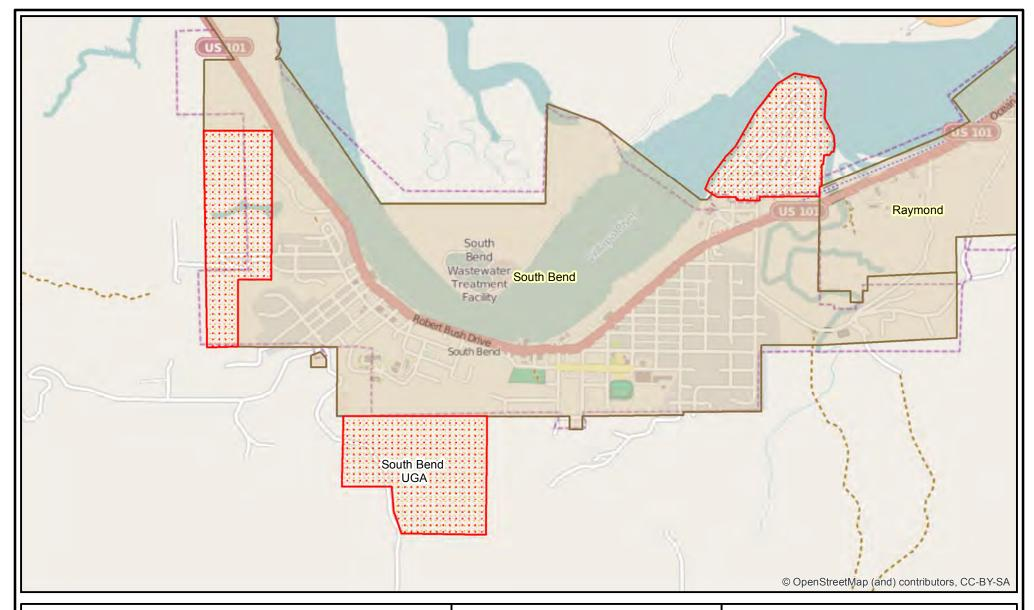







Disclaimer: By using these data, the user agrees that the Office of Financial Management shall not be liable for any activity involving these data with regard to lost profits or savings or any other consequential damages; or the fitness for use of the data for a particular purpose; or the installation of the data, its use, or the results obtained.

Data Source: Urban Growth Boundaries and City Limits: Washington State Department of Transportation, May 2013.









Disclaimer: By using these data, the user agrees that the Office of Financial Management shall not be liable for any activity involving these data with regard to lost profits or savings or any other consequential damages; or the fitness for use of the data for a particular purpose; or the installation of the data, its use, or the results obtained.

Data Source: Urban Growth Boundaries and City Limits: Washington State Department of Transportation, May 2013.